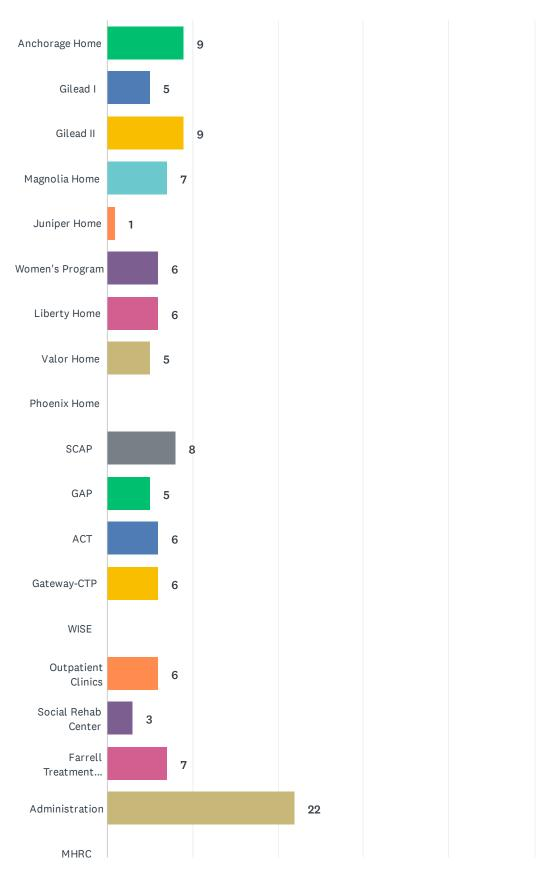
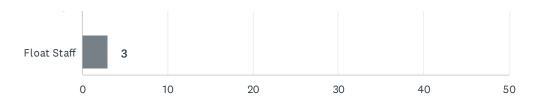
Q1 Please Indicate Your Program/Department:

Answered: 107 Skipped: 4

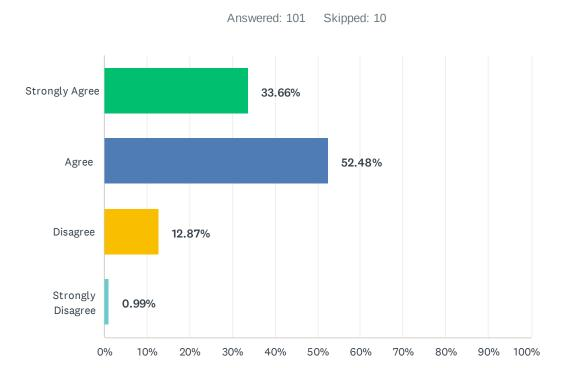


Gilead STAFF SATISFACTION SURVEY (FY-2022)

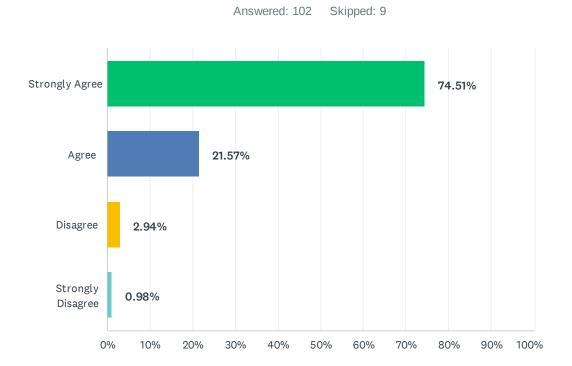


Anchorage Home Gilead I Gilead II Magnolia Home 6.54% Juniper Home 0.93% Women's Program 5.61% Liberty Home 7.61% Valor Home 4.67% Phoenix Home 0.00% SCAP 7.48% GAP 4.67% ACT 5.61% Gateway-CTP 5.61% WISE 0.00% Outpatient Clinics 5.61% Social Rehab Center Administration MHRC Float Staff First Besprodests: 107	ANSWER CHOICES	RESPONSES	
Gilead II 8.41% Magnolia Home 6.54% Juniper Home 0.93% Women's Program 5.61% Liberty Home 5.61% Valor Home 4.67% Phoenix Home 0.00% SCAP 7.48% GAP 4.67% ACT 5.61% Gateway-CTP 5.61% WISE 0.00% Outpatient Clinics 5.61% Social Rehab Center 2.80% Farrell Treatment Centers 6.54% Administration 20.56% MHRC 0.00% Float Staff 2.80%	Anchorage Home	8.41%	9
Magnolia Home 6.54% Juniper Home 0.93% Women's Program 5.61% Liberty Home 5.61% Valor Home 4.67% Phoenix Home 0.00% SCAP 7.48% GAP 4.67% ACT 5.61% Gateway-CTP 5.61% WISE 0.00% Outpatient Clinics 5.61% Social Rehab Center 2.80% Farrell Treatment Centers 6.54% Administration 20.56% MHRC 0.00% Float Staff 2.80%	Gilead I	4.67%	5
Juniper Home 0.93% Women's Program 5.61% Liberty Home 5.61% Valor Home 4.67% Phoenix Home 0.00% SCAP 7.48% GAP 4.67% ACT 5.61% Gateway-CTP 5.61% WISE 0.00% Outpatient Clinics 5.61% Social Rehab Center 2.80% Farrell Treatment Centers 6.54% Administration 20.56% MHRC 0.00% Float Staff 2.80%	Gilead II	8.41%	9
Women's Program 5.61%	Magnolia Home	6.54%	7
Liberty Home 5.61% Valor Home 4.67% Phoenix Home 0.00% SCAP 7.48% GAP 4.67% ACT 5.61% Gateway-CTP 5.61% WISE 0.00% Outpatient Clinics 5.61% Social Rehab Center 2.80% Farrell Treatment Centers 6.54% Administration 20.56% MHRC 0.00% Float Staff 2.80%	Juniper Home	0.93%	1
Valor Home 4.67% Phoenix Home 0.00% SCAP 7.48% GAP 4.67% ACT 5.61% Gateway-CTP 5.61% WISE 0.00% Outpatient Clinics 5.61% Social Rehab Center 2.80% Farrell Treatment Centers 6.54% Administration 20.56% MHRC 0.00% Float Staff 2.80%	Women's Program	5.61%	6
Phoenix Home 0.00% SCAP 7.48% GAP 4.67% ACT 5.61% Gateway-CTP 5.61% WISE 0.00% Outpatient Clinics 5.61% Social Rehab Center 2.80% Farrell Treatment Centers 6.54% Administration 20.56% MHRC 0.00% Float Staff 2.80%	Liberty Home	5.61%	6
SCAP 7.48% GAP 4.67% ACT 5.61% Gateway-CTP 5.61% WISE 0.00% Outpatient Clinics 5.61% Social Rehab Center 2.80% Farrell Treatment Centers 6.54% Administration 20.56% MHRC 0.00% Float Staff 2.80%	Valor Home	4.67%	5
GAP 4.67% ACT 5.61% Gateway-CTP 5.61% WISE 0.00% Outpatient Clinics 5.61% Social Rehab Center 2.80% Farrell Treatment Centers 6.54% Administration 20.56% MHRC 0.00% Float Staff 2.80%	Phoenix Home	0.00%	0
ACT 5.61% Gateway-CTP 5.61% WISE 0.00% Outpatient Clinics 5.61% Social Rehab Center 2.80% Farrell Treatment Centers 6.54% Administration 20.56% MHRC 0.00% Float Staff 2.80%	SCAP	7.48%	8
Gateway-CTP 5.61% WISE 0.00% Outpatient Clinics 5.61% Social Rehab Center 2.80% Farrell Treatment Centers 6.54% Administration 20.56% MHRC 0.00% Float Staff 2.80%	GAP	4.67%	5
WISE 0.00% Outpatient Clinics 5.61% Social Rehab Center 2.80% Farrell Treatment Centers 6.54% Administration 20.56% MHRC 0.00% Float Staff 2.80%	ACT	5.61%	6
Outpatient Clinics 5.61% Social Rehab Center 2.80% Farrell Treatment Centers 6.54% Administration 20.56% MHRC 0.00% Float Staff 2.80%	Gateway-CTP	5.61%	6
Social Rehab Center 2.80% Farrell Treatment Centers 6.54% Administration 20.56% MHRC 0.00% Float Staff 2.80%	WISE	0.00%	0
Farrell Treatment Centers Administration MHRC Float Staff 6.54% 20.56% 0.00% 2.80%	Outpatient Clinics	5.61%	6
Administration 20.56% MHRC 0.00% Float Staff 2.80%	Social Rehab Center	2.80%	3
MHRC 0.00% Float Staff 2.80%	Farrell Treatment Centers	6.54%	7
Float Staff 2.80%	Administration	20.56%	22
Tout otali	MHRC	0.00%	0
Total Pasnondents: 107	Float Staff	2.80%	3
Total Nespondents. 107	Total Respondents: 107		

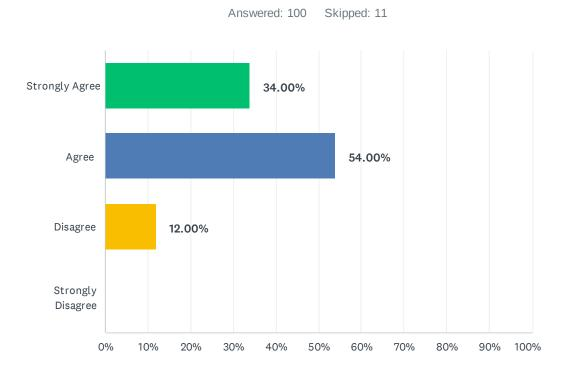
Q2 Overall I am satisfied with my position.



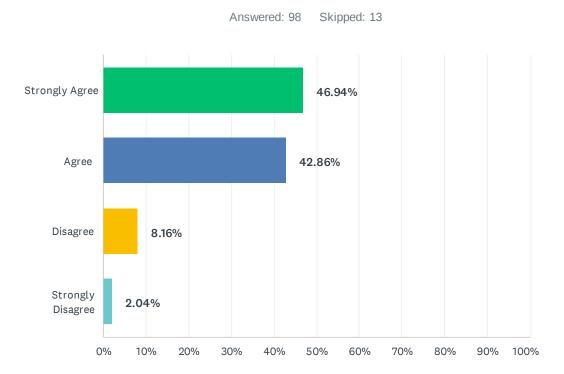
Q3 Overall I am treated with respect by my Director/Manager.



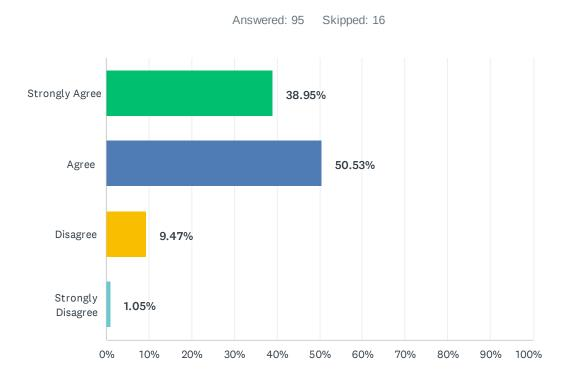
Q4 Overall I feel my work gives me a sense of personal accomplishment.



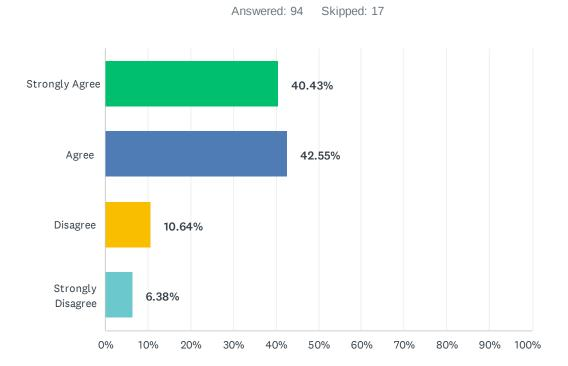
Q5 The supervision I receive (including individual, group, or ad hoc supervision) meets my needs.



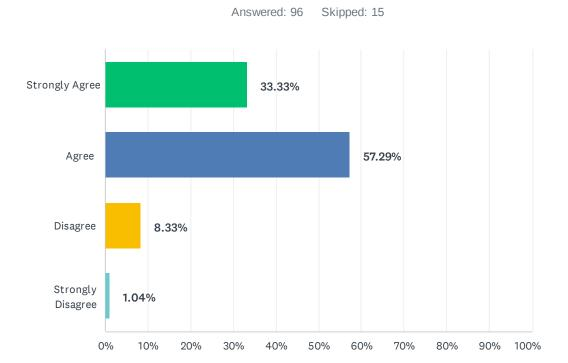
Q6 I am encouraged to develop new and more efficient ways to do my work.



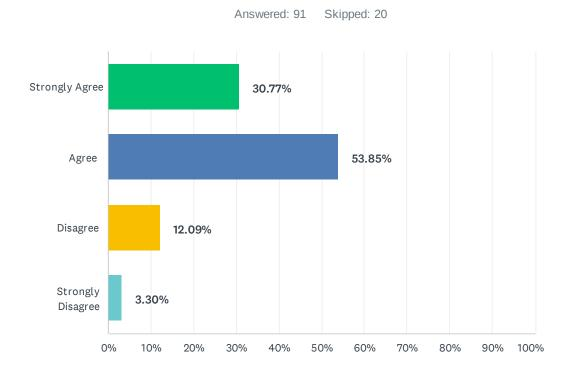
Q7 I am given appropriate recognition of my performance.



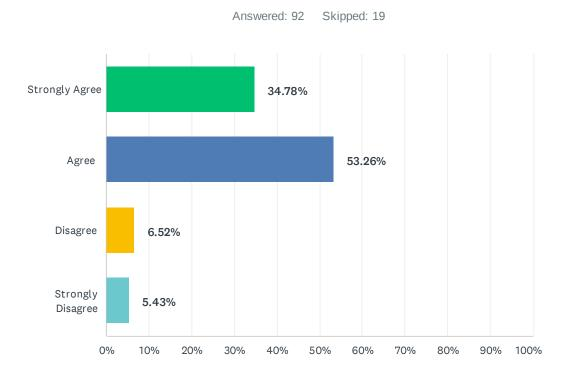
Q8 I am given clear direction on my work assignments.



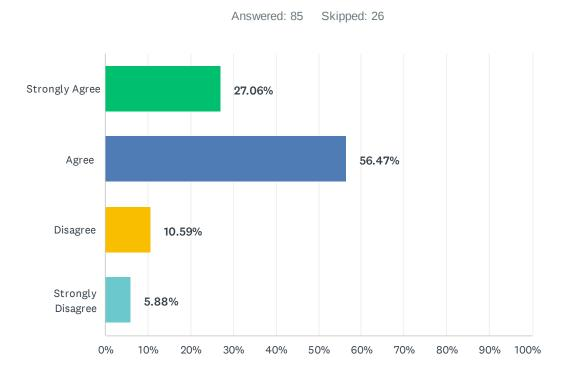
Q9 Overall I am satisfied with my program/department.



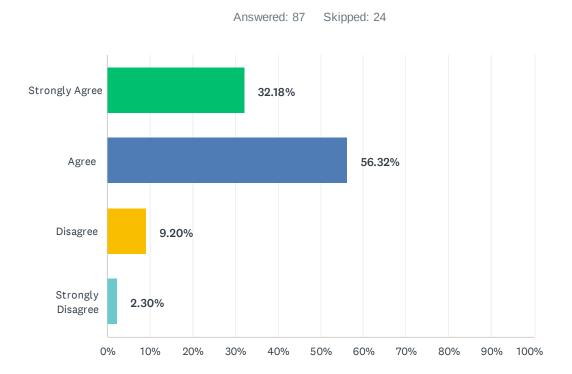
Q10 Within my program/department, the staff works well together to solve problems and get the job done.



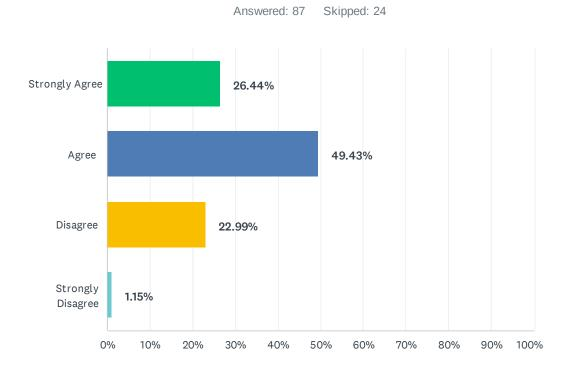
Q11 Overall I am satisfied with the morale of the staff with whom I work.



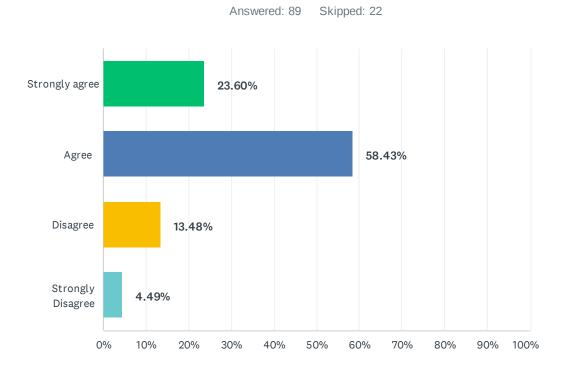
Q12 Overall I am satisfied with the professionalism of the staff with whom I work.



Q13 Overall I am satisfied with the morale of Gilead as a whole.

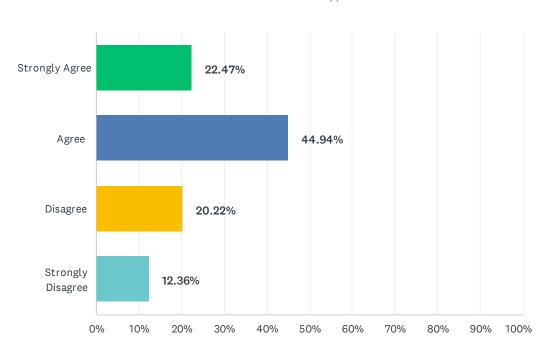


Q14 Overall I am satisfied with the professionalism of Gilead as a whole.



Q15 I feel appreciated by Gilead.

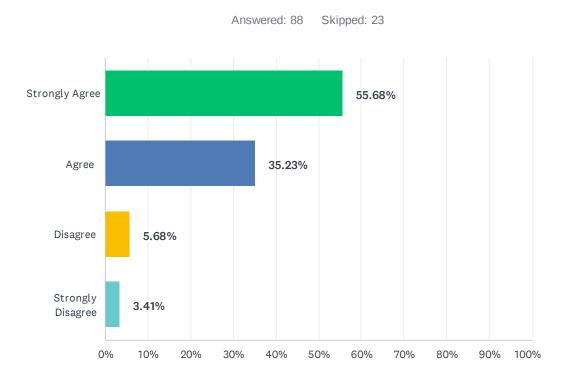




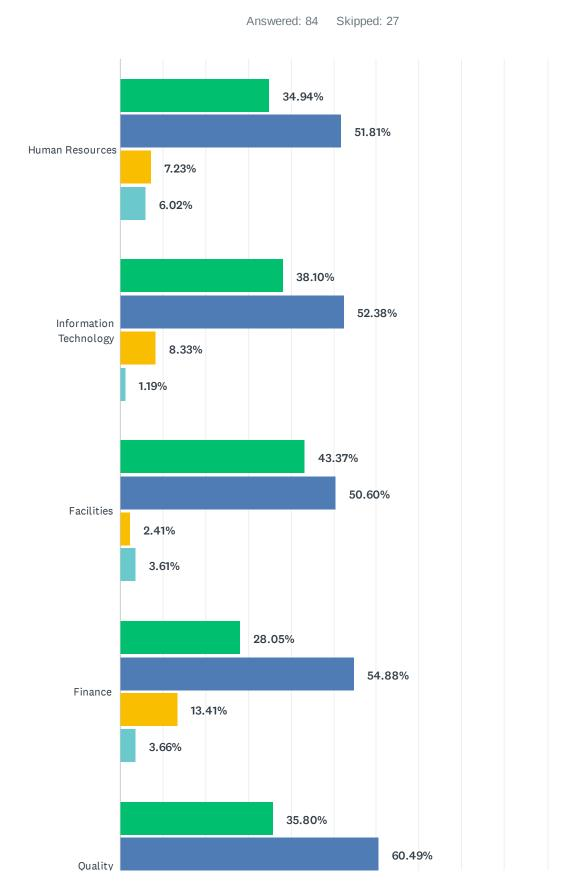
Q16 What additional things can Gilead do to show that you are appreciated?

Answered: 37 Skipped: 74

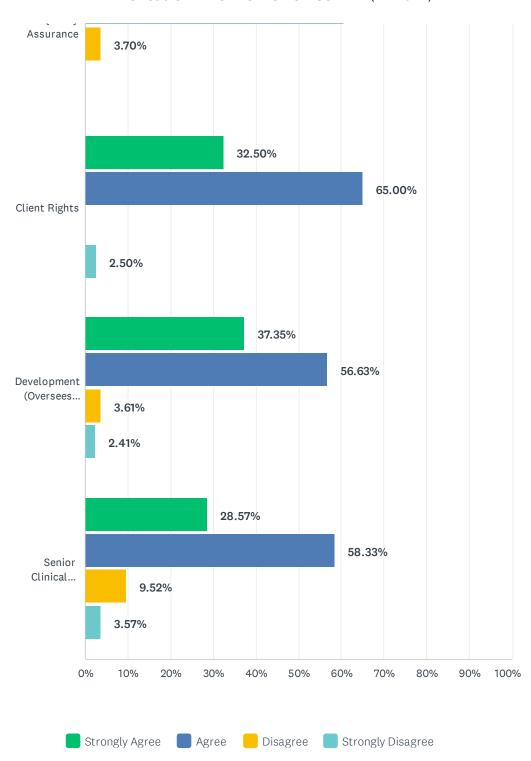
Q17 My Director/Manager recognize and makes use of my abilities and skills.



Q18 I am satisfied with my interactions and support provided by the following Administrative Departments:



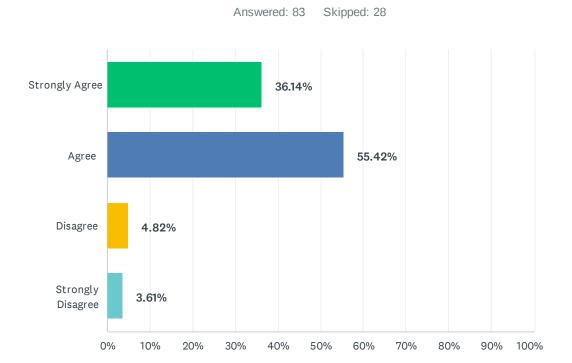
Gilead STAFF SATISFACTION SURVEY (FY-2022)



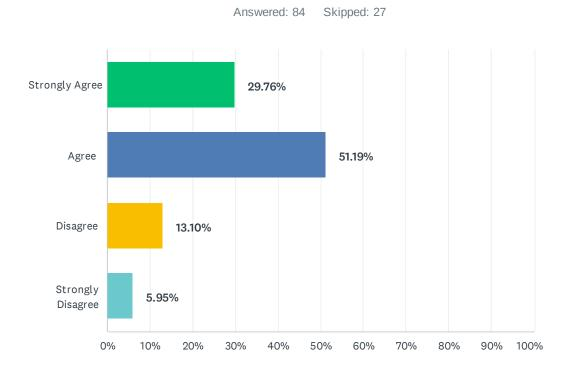
Gilead STAFF SATISFACTION SURVEY (FY-2022)

	STRONGLY AGREE	AGREE	DISAGREE	STRONGLY DISAGREE	TOTAL	WEIGHTED AVERAGE
Human Resources	34.94% 29	51.81% 43	7.23% 6	6.02% 5	83	1.84
Information Technology	38.10% 32	52.38% 44	8.33% 7	1.19%	84	1.73
Facilities	43.37% 36	50.60% 42	2.41%	3.61%	83	1.66
Finance	28.05% 23	54.88% 45	13.41% 11	3.66%	82	1.93
Quality Assurance	35.80% 29	60.49% 49	3.70%	0.00%	81	1.68
Client Rights	32.50% 26	65.00% 52	0.00%	2.50%	80	1.73
Development (Oversees events, fundraising, grants, website, social media, newsletters, etc.)	37.35% 31	56.63% 47	3.61%	2.41%	83	1.71
Senior Clinical Administration (Chief Operating Officer and the 5 Clinical Department Directors overseeing all agency clinical services)	28.57% 24	58.33% 49	9.52% 8	3.57%	84	1.88

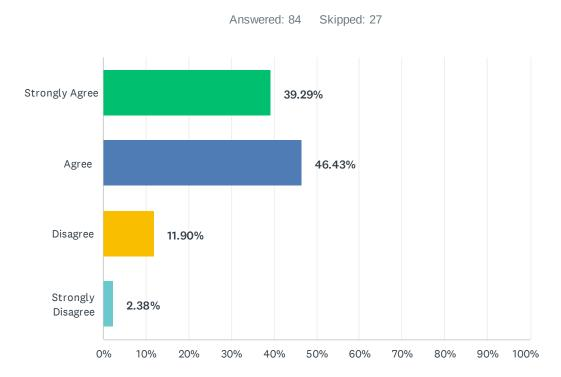
Q19 I like working at Gilead Community Services, Inc.



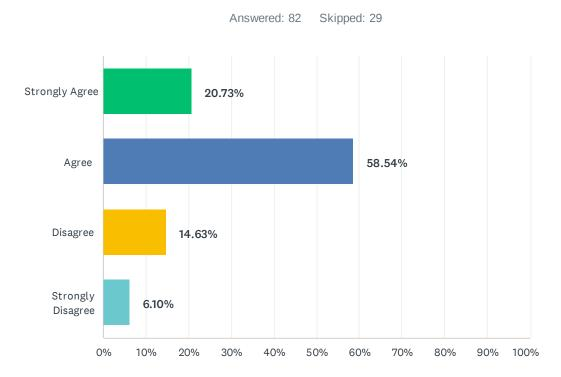
Q20 I would recommend others to work for Gilead Community Services.



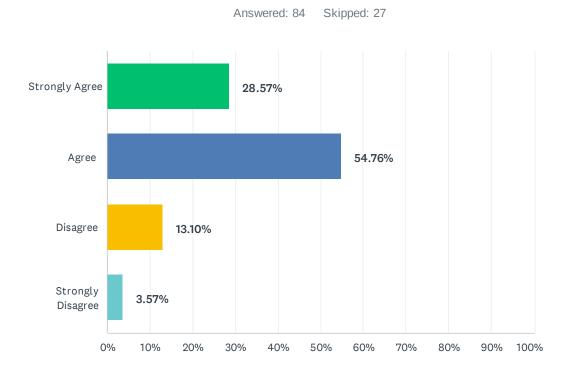
Q21 I feel Gilead succeeds in its mission to empower personal growth, independence and recovery through improved mental health, physical well-being and community integration.



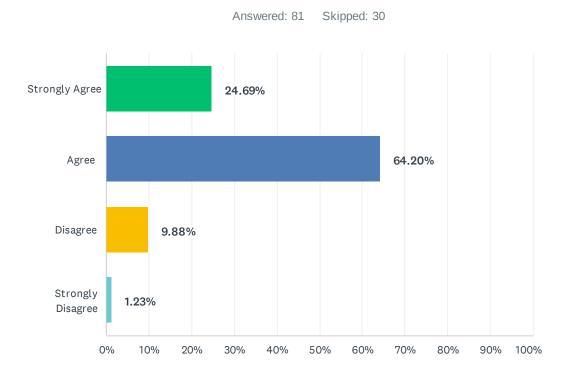
Q22 I feel that Gilead Community Services adequately addresses barriers in the following areas: architecture, environment, attitudes, finances, employment, communication, transportation, technology, community integration, cultural sensitivity, or other areas.



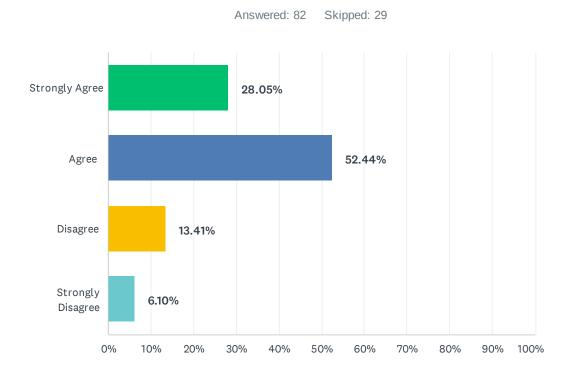
Q23 I feel Gilead succeeds at increasing the awareness, understanding and concepts that fuels a culturally competent employer.



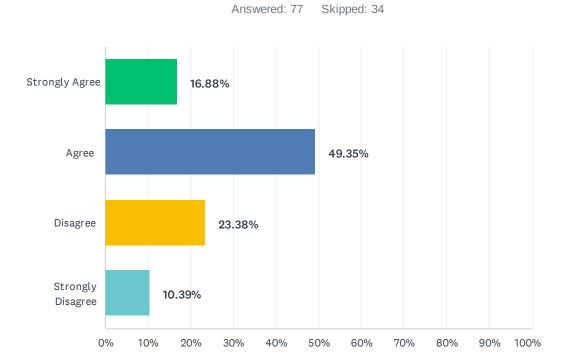
Q24 The Gilead training I receive meets my needs.



Q25 Gilead training is available that meets my work schedule.



Q26 Gilead provides opportunity for professional growth.



Q27 Please indicate the top two training areas most important to your professional development over the next two years.

Answered: 30 Skipped: 81

Q28 Please let us know if there is anything else you want to comment on.

Answered: 22 Skipped: 89

Q29 Your Name (Optional):

Answered: 12 Skipped: 99